

Sinclair Water Authority 126 Cay Drive Milledgeville, GA 31061 Joseph D. Witcher Plant Manager Phone (706) 485-8993 Fax (706) 485-8994

Agenda Monday, January 27, 2020 ◊ 5:00 PM Sinclair Water Plant

Opening

- 1. Call to Order
- 2. Public Participation

Minutes

<u>3.</u> Minutes - November 18, 2019

Reports I

4. Manager's Report - Joey Witcher

New Business

- 5. Banking Signature Card
- 6. Election of Chairperson

Reports II

- 7. Plant Production Reports
- 8. Financial Reports

Closing

- 9. Next Meeting March 16, 2020
- 10. Adjournment

3. Minutes - November 18, 2019



Sinclair Water Authority 126 Cay Drive Milledgeville, GA 31061 Joseph D. Witcher Plant Manager Phone (706) 485-8993 Fax (706) 485-8994

Minutes Monday, November 18, 2019 ◊ 5:00 PM Sinclair Water Plant

The Sinclair Water Authority met on Monday, November 18, 2019 at approximately 5:00 PM at the Sinclair Water Plant, 126 Cay Drive, Milledgeville, Georgia.

PRESENT

Chairperson Joan Minton Member Trevor Addison Member Sammy Hall Member Donna Van Haute Member David Waddell

STAFF PRESENT
Plant Manager Joey Witcher
Clerk Lynn Butterworth

Opening

1. Call to Order

Chairperson Minton called the meeting to order at approximately 5:00 p.m. (Copy of agenda made a part of the minutes.)

2. Public Participation None

Minutes

3. Minutes - September 12, 2019

Motion to approve the September 12, 2019 Minutes.

Motion made by Member Van Haute, Seconded by Member Hall.

Voting Yea: Chairperson Minton, Member Addison, Member Hall, Member Van Haute, Member Waddell

Reports I

4. Manager's Report - Joey Witcher

Plant Manager Witcher reviewed the report prior to the meeting. No action was taken during the meeting.

New Business

5. 2020 Budget Adoption

Motion to approve the 2020 Budget.

Motion made by Member Addison, Seconded by Member Waddell.

Voting Yea: Chairperson Minton, Member Addison, Member Hall, Member Van Haute, Member Waddell

(Copy of budget made a part of the minutes.)

6. IGA Proposed Amendment

There is discussion between Putnam and Baldwin Counties regarding a possible amendment to the Intergovernmental Agreement. If any decisions are made by either county, it will be reported back to SWA. No action was taken.

7. Motion to approve Designation of Dissemination Agent Agreement (fee included in proposed budget)

The Continuing Disclosure Certificate is an annual process that must be done because of the bonds. The recommendation from the Finance Committee is to go with Raymond James. The costs are already included in the 2020 budget.

Motion to approve the Designation of Dissemination Agent Agreement as shown in the meeting package.

Motion made by Member Addison, Seconded by Member Van Haute.

Voting Yea: Chairperson Minton, Member Addison, Member Hall, Member Van Haute, Member Waddell

(Copy of agreement made a part of the minutes.)

8. Elect Secretary & Treasurer

Linda Zarkowski is the current Treasurer and Terry Jackson was the Secretary. Ms. Jackson no longer works for SWA.

Motion to appoint Linda Zarkowski as Treasurer and Christina Patterson as Secretary. Motion made by Member Waddell, Seconded by Member Van Haute.

Voting Yea: Chairperson Minton, Member Addison, Member Hall, Member Van Haute, Member Waddell

9. Health Insurance Committee

Chairperson Minton appointed Member Addison to serve on the Health Insurance Committee. Member Addison agreed to the appointment.

Reports II

10. Plant Production Reports

Plant Production reports are in the meeting package to review. No action was taken.

11. Financial Reports

Financial reports are in the meeting package to review. No action was taken.

DRAFT Minutes Page 2 of 3 Approved November 18, 2019

Closing

12. Next Meeting January 20, 2020

Motion to approve the 2020 meeting calendar as shown in the meeting package.

Motion made by Member Addison, Seconded by Member Hall.

Voting Yea: Chairperson Minton, Member Addison, Member Hall, Member Van Haute, Member Waddell

(Copy of calendar made a part of the minutes.)

13. Adjournment

Motion to adjourn the meeting.

Motion made by Member Hall, Seconded by Member Van Haute.

Voting Yea: Chairperson Minton, Member Addison, Member Hall, Member Van Haute, Member Waddell

Meeting adjourned at approximately 5:12 p.m.

Note: After the meeting adjourned, Member Waddell advised that the next meeting (January 20, 2020) was scheduled on MLK Day. He recommended changing it. Chairperson Minton moved the meeting to January 27, 2020.

ATTEST:

Lynn Butterworth Clerk Joan Minton Chairperson 4. Manager's Report - Joey Witcher

Plant Manager's Report

January 27, 2020

Project Update:

DBP Improvements:

- Secondary containers for the chemical storage totes have been purchased and are in operation but not placed in final location. Awaiting liquid transfer of remaining acid volume and installation of new connecting piping. Shipping of waste material scheduled for week of January 27th
- Awaiting purchase of metal building structure until all totes and piping are in-place.
- Discussion concerning additional TTHM, HAA sampling and analysis. Should SWA continue these test since we have elected to feed CLO2 continuously?

RWPS Water Supply Line Breaks

• Just FYI: We have had multiple breaks in the new line supplying the CLO2 Generator at the intake. The latest of these breaks occurred Friday January 17, 2020.

HSPS Pump 5 (Putnam PUMP 1):

 Saturday January 11, 2020, Putnam Pump #1 broke its main shaft. SWA personnel along with Technicians from Aqua Flow Service removed the Pump Monday, January 13, 2020. Aqua Flow took the pump to their shop for evaluation. As of the writing of this report, no pricing is available yet as they are having trouble locating a replacement shaft of the proper material.

As is normal practice, when we remove major pump components, SWA personnel removed the motor and transported it to TAW in Macon for servicing. Pricing for the motor repair should be available at the time of the 1-27-20 SWA Board meeting.

After discussion with Chairperson Minton, SWA management arranged for a standby pump to be cleaned and kept available with a 5 hour lead time through Godwin/Flyght Pumps. Without this arrangement, the lead time on the pump would be a minimum of 48 hours. Putnam would likely be out of water in less than a day without a means to pump.

7. Plant Production Reports

DATE	TIME	METER #1 BALDWIN	METER #2 LOW FLOW	METER #3 HIGH FLOW	MAYS ROAD	GEORGIA POWER	DNR Boathouse
12-11-18		60 - 20 00			287,0W	2482	0
17170		57,507,798			115,282,000	164,464	46,832
1-31-19		EL E-20(E00 ()			293,00	3050	6
12011		568358770			15,575,000	167,514	46,832
1-28-19		48,549,380			281, bev	<i>રૂપે</i> કપ	46928
7011		616905150 64243,840			15856,000	169998	46928
319					268,00	2119	0
		6711489 <i>90</i> 57648440			16124000	172117	46928
-30-19		728797636			292000	1982	939
12211	·· · · · · · · · · · · · · · · ·	69,358,990			1641600	174099	47867
-31-19		79815620			466,00	1649	1119
		65,989,330			1688200	175748	48986
3019		864145950			33 5 ,000	1440	1344
		76927740			He 9 000		50330
31.19		941073690			19686000	1694	1330
		745481230			433000	178882	51660
31/19	6:15AM	011621920			1819900	180497	
		75536520			52500	2276	52675
3019		87158440			1864-000	182773	53761
		74,439,390			1001100	1845	810
C-3149		\$7158 161597830			19,175,0W	184618	54571
14/12		6 364,020			524,000	7016	203
16		69114899V 222,96385V			16/24,000	7016	46.
1110		222,963,850			524,000 16,24,000 19,699,000	191,634	54774
					1 ×-/		7-1111
- 1	Į.	l l					

B

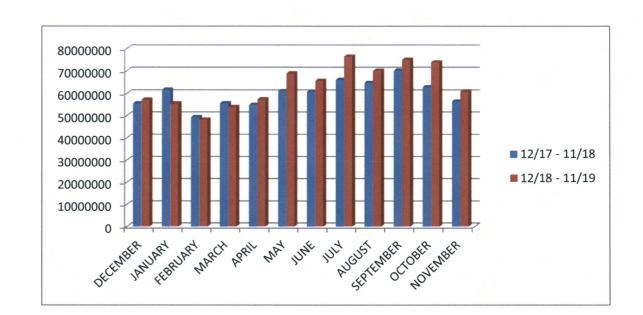
Flows Monthly Report

Date	Time	Raw	Permeate	Lagoon	Putnam	Baldwin	Choby's	Total Dist
2019-11-01	23:59:59	4,083,162	3,505,369	302,671	969,000	2,389,654		3,358,654
2019-11-02	23:59:59	3,673,884	3,247,331	202,576	939,987	2,077,122		3,017,109
2019-11-03	23:59:59	3,941,163	3,472,076	219,940	1,168,311	2,348,934		3,517,245
2019-11-04	23:59:59	3,680,233	3,259,633	182,778	944,607	2,241,986		3,186,593
2019-11-05	23:59:59	3,630,832	3,201,227	194,542	1,041,691	2,215,826		3,257,517
2019-11-06	23:59:59	3,698,710	3,271,371	202,528	810,547	2,163,354		2,973,901
2019-11-07	23:59:59	3,559,465	3,154,502	201,983	1,099,561	2,051,105		3,150,666
2019-11-08	23:59:59	3,616,838	3,164,772	219,505	851,054	2,084,046		2,935,100
2019-11-09	23:59:59	3,448,079	2,995,257	223,072	899,871	1,970,880		2,870,751
2019-11-10	23:59:59	3,489,893	3,065,600	191,220	1,096,369	2,048,910		3,145,279
2019-11-11	23:59:59	3,280,559	2,904,910	156,973	792,207	1,926,578		2,718,785
2019-11-12	23:59:59	3,018,779	2,654,546	167,301	994,611	1,710,533		2,705,144
2019-11-13	23:59:59	3,083,710	2,698,012	174,262	977,725	1,848,118		2,825,843
2019-11-14	23:59:59	3,505,214	3,092,888	188,578	881,865	1,984,796		2,866,661
2019-11-15	23:59:59	3,220,209	2,844,957	197,363	880,992	1,750,502		2,631,494
2019-11-16	23:59:59	3,562,811	3,124,293	202,319	970,291	2,015,202		2,985,493
2019-11-17	23:59:59	3,376,252	2,954,649	198,893	953,139	2,020,559		2,973,698
2019-11-18	23:59:59	3,109,021	2,721,782	181,624	996,313	1,858,093		2,854,406
2019-11-19	23:59:59	3,412,096	2,998,178	183,464	873,327	1,741,225		2,614,552
2019-11-20	23:59:59	3,105,585	2,732,316	173,479	1,021,269	1,763,739		2,785,008
2019-11-21	23:59:59	3,161,720	2,786,972	456,314	794,273	1,799,767		2,594,040
`19-11-22	23:59:59	3,621,443	2,845,137	216,777	1,026,085	1,869,009		2,895,094
-11-23	23:59:59	3,323,815	2,870,221	218,953	822,652	1,901,116		2,723,768
11-24	23:59:59	3,404,693	2,969,871	204,715	1,026,183	1,930,289		2,956,472
20_11-25	23:59:59	3,230,100	2,803,456	189,296	970,013	1,861,409		2,831,422
2019-11-26	23:59:59	3,341,054	2,895,704	216,647	909,790	1,769,874		2,679,664
2019-11-27	23:59:59	3,466,275	3,022,320	219,551	972,422	1,819,417		2,791,839
2019-11-28	23:59:59	3,378,662	2,930,926	208,773	974,810	2,018,459		2,993,269
2019-11-29	23:59:59	3,375,936	2,923,177	209,322	1,036,445	1,732,557		2,769,002
2019-11-30	23:59:59	3,635,663	3,109,441	254,873	980,641	1,973,206		2,953,847
2	TOTAL:	103,435,856	90,220,894	6,360,292	28,676,051	58,886,265		87,562,316
	MIN:	3,018,779	2,654,546	156,973	792,207	1,710,533		2,594,040
	MAX:	4,083,162	3,505,369	456,314	1,168,311	2,389,654		3,517,245
	AVG:	3,447,862	3,007,363	212,010	955,868	1,962,876		2,918,744
	COUNT:	30	30	30	30	30	0	30

Agenda Item 7.

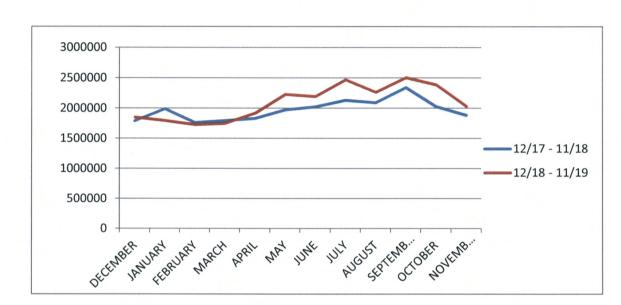
MONTHLY BILLABLE GALLONS FOR BALDWIN COUNTY

	GALLONS	GALLONS
	12/17 - 11/18	12/18 - 11/19
DECEMBER	55504360	57218316
JANUARY	61694940	55462219
FEBRUARY	49309520	48265800
MARCH	55590480	53973721
APRIL	54914140	57353719
MAY	61088810	68890222
JUNE	60653130	65651546
JULY	66078070	76455716
AUGUST	64780410	70112600
SEPTEMBER	70235670	75008158
OCTOBER	62831610	73905735
NOVEMBER	56454782	60834801



MONTHLY FLOW RATES FOR BALDWIN COUNTY

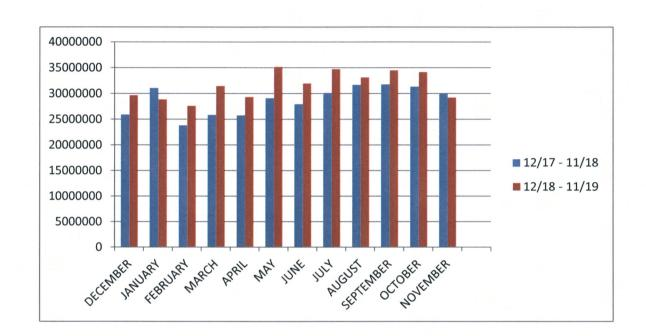
	FLOWRATES*	FLOWRATES*
	12/17 - 11/18	12/18 - 11/19
DECEMBER	1790463	1845752
JANUARY	1990159	1789103
FEBRUARY	1761054	1723778
MARCH	1793241	1741087
APRIL	1830471	1911790
MAY	1970606	2222265
JUNE	2021771	2188384
JULY	2131550	2466313
AUGUST	2089690	2261696
SEPTEMBER	2341189	2500271
OCTOBER	2026826	2384055
NOVEMBER	1881826	2027826



^{*}These figures are the average daily flow each month for Baldwin County These figures are based on the billable gallons for each month

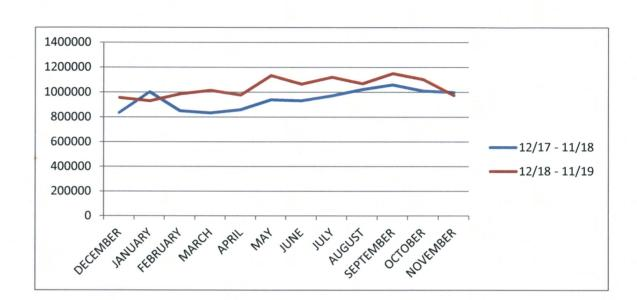
MONTHLY BILLABLE GALLONS FOR PUTNAM COUNTY

	GALLONS	GALLONS
	12/17 - 11/18	12/18 - 11/19
DECEMBER	25914230	29621963
JANUARY	31074293	28818273
FEBRUARY	23811328	27584062
MARCH	25839838	31407865
APRIL	25755751	29285798
MAY	29101432	35124586
JUNE	27956573	31923228
JULY	30133017	34706334
AUGUST	31704699	33107378
SEPTEMBER	31778869	34482094
OCTOBER	31347172	34127326
NOVEMBER	29970026	29207270



MONTHLY FLOW RATES FOR PUTNAM COUNTY

	FLOWRATES*	FLOWRATES*
	12/17 - 11/18	12/18 - 11/19
DECEMBER	835942	955547
JANUARY	1002396	929621
FEBRUARY	850404	985145
MARCH	833543	1013156
APRIL	859191	976193
MAY	938755	1133051
JUNE	931885	1064107
JULY	972032	1119559
AUGUST	1022732	1067979
SEPTEMBER	1059295	1149403
OCTOBER	1011199	1100881
NOVEMBER	999000	973575



^{*}These figures are the average daily flow each month for Putnam County These figures are based on the billable gallons for each month

DATE	TIME	METER #1 BALDWIN	METER #2 LOW FLOW	METER #3 HIGH FLOW	MAYS ROAD	GEORGIA POWER	DNR Boathouse
					287,00	2482	
12348		57,507,798			15,282,000	164,464	46.832
					293,00	7641789 3050	1600
1-31-19	<u> </u>	568358770			15,575,00	167,514	11/ 620
		48,549,380			291, bev	2484	46,832
228-19		616905150			15856,000	169998	46928
		54243840			268,000	2119	70.400
3319	-	671148990			16124000	172117	46928
		57648640			292000	1982	939
4:30-19	•	728797636			164/6000	174099	47867
22116		69,358,990			466,000	1649	1119
5-31-19		798156620			168620W	175748	48,986
		65,989,330			335,000	1440	344
3019		864145950			17217000	177/88	50330
81,19		76,927,740			He 9 000	1694	1330
0117		941073690			17686000	178882	51660
121/16	Cold (Amo	70,548,230			433000	1615	1015
8/3/19	6.15Am	011621920			819900	180497	52675
7.30.19		75536520			52600	2276	1086
1.3019		87158440		-	8644000	182773	53761
10-31-19		74439,390				1845	810
0-31401		\$7 158 161597630			19,175,000	184618	54571
21414		6 36 6,020			524,000	7016	203
Alika		67/148690			16/24,000	172.117	46
VI, IK,		222,963,850			19,699,000	191.634	54774
1/31/19		59,317,510			526,000	18,299	ð
~13.11 H		281,281,360			QUI d'ASIUUO	209933	54174
		<u> </u>		Agenda Item 7.			

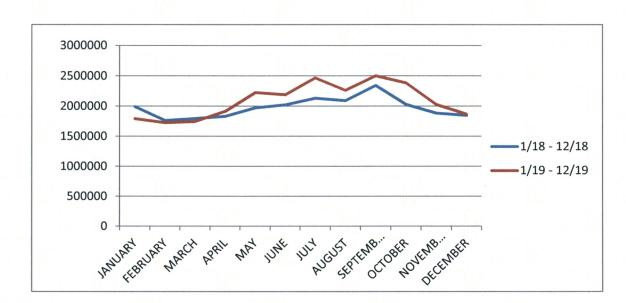
Ø

Flows Monthly Report

Date	Time	Raw	Permeate	Lagoon	Putnam	Baldwin	Choby's	Total Dist
2019-12-01	23:59:59	3,261,229	2,802,551	236,738	1,003,421	1,910,762		2,914,183
2019-12-02	23:59:59	3,276,805	2,852,236	180,919	989,722	1,638,749		2,628,471
2019-12-03	23:59:59	3,279,968	2,823,451	206,153	920,657	1,763,882		2,684,539
2019-12-04	23:59:59	3,283,760	2,855,906	196,366	983,896	1,764,972		2,748,868
2019-12-05	23:59:59	3,183,897	2,804,837	160,378	978,406	1,906,494		2,884,900
2019-12-06	23:59:59	3,335,943	2,875,415	215,032	905,337	1,746,131		2,651,468
2019-12-07	23:59:59	3,208,651	2,749,774	224,313	869,902	1,853,554		2,723,456
2019-12-08	23:59:59	3,417,153	2,954,632	216,965	841,863	1,903,778		2,745,641
2019-12-09	23:59:59	3,151,032	2,745,624	174,450	887,580	1,817,030		2,704,610
2019-12-10	23:59:59	3,288,471	2,858,572	197,926	1,196,739	1,939,623		3,136,362
2019-12-11	23:59:59	3,478,863	2,711,043	444,430	843,586	1,732,153		2,575,739
2019-12-12	23:59:59	3,724,518	2,788,980	590,377	931,801	1,822,269		2,754,070
2019-12-13	23:59:59	4,438,679	3,407,542	847,429	1,162,205	1,743,329		2,905,534
2019-12-14	23:59:59	3,291,903	2,864,744	208,788	1,061,495	1,995,806		3,057,301
2019-12-15	23:59:59	3,457,099	3,006,951	206,385	911,347	2,035,714		2,947,061
2019-12-16	23:59:59	3,560,103	3,128,911	474,079	909,817	1,846,770		2,756,587
2019-12-17	23:59:59	3,323,558	2,630,468	351,274	1,017,787	1,890,006		2,907,793
2019-12-18	23:59:59	3,631,009	2,919,944	232,102	899,443	1,880,823		2,780,266
2019-12-19	23:59:59	3,446,910	2,931,429	250,343	879,741	1,859,431		2,739,172
2019-12-20	23:59:59	3,531,215	3,020,621	240,947	861,191	1,936,050		2,797,241
2019-12-21	23:59:59	3,323,528	2,829,851	240,415	1,040,193	1,976,731		3,016,924
2019-12-22	23:59:59	3,478,566	2,982,629	283,253	889,602	1,938,267		2,827,869
2019-12-23	23:59:59	3,994,384	3,297,907	397,846	1,067,519	2,028,783		3,096,302
2019-12-24	23:59:59	4,405,786	3,525,516	529,342	1,299,399	2,276,797		3,576,196
2019-12-25	23:59:59	4,036,373	3,280,519	424,281	1,113,061	1,903,945		3,017,006
2019-12-26	23:59:59	3,893,386	3,149,373	445,957	1,078,656	2,024,443		3,103,099
2019-12-27	23:59:59	3,455,176	2,907,702	278,957	888,522	1,954,885		2,843,407
2019-12-28	23:59:59	3,697,354	2,913,326	454,546	922,316	2,027,313		2,949,629
2019-12-29	23:59:59	3,928,779	2,995,339	572,794	908,821	1,996,875		2,905,696
2019-12-30	23:59:59	3,913,896	3,020,225	519,477	983,975	2,057,481		3,041,456
2019-12-31	23:59:59	3,973,612	3,048,911	584,123	1,034,326	1,919,075		2,953,401
	TOTAL:	110,671,606	91,684,929	10,586,385	30,282,326	59,091,921		89,374,247
	MIN:	3,151,032	2,630,468	160,378	841,863	1,638,749		2,575,739
	MAX:	4,438,679	3,525,516	847,429	1,299,399	2,276,797		3,576,196
	AVG:	3,570,052	2,957,578	341,496	976,849	1,906,191		2,883,040
	COUNT:	31	31	31	31	31	0	31
Wednesday, Ja	nnuary 01, 2020		Ager	nda Item 7.				Page 1 of 2

MONTHLY FLOW RATES FOR BALDWIN COUNTY

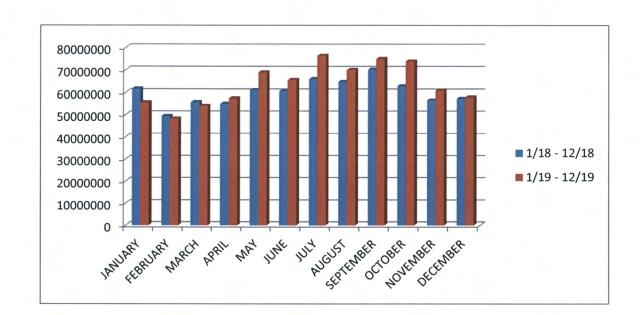
FLOWRATES*	FLOWRATES*
1/18 - 12/18	1/19 - 12/19
1990159	1789103
1761054	1723778
1793241	1741087
1830471	1911790
1970606	2222265
2021771	2188384
2131550	2466313
2089690	2261696
2341189	2500271
2026826	2384055
1881826	2027826
1845752	1863651
	1/18 - 12/18 1990159 1761054 1793241 1830471 1970606 2021771 2131550 2089690 2341189 2026826 1881826



^{*}These figures are the average daily flow each month for Baldwin County These figures are based on the billable gallons for each month

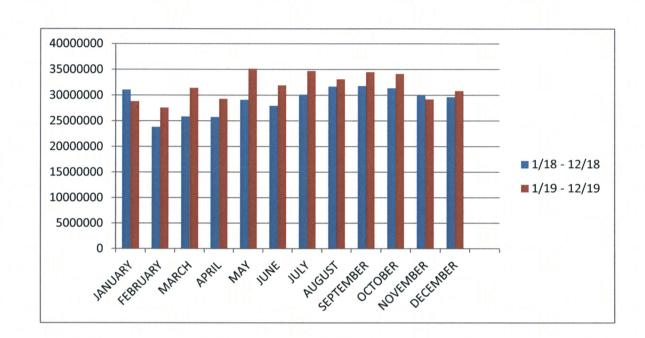
MONTHLY BILLABLE GALLONS FOR BALDWIN COUNTY

	GALLONS	GALLONS
	1/18 - 12/18	1/19 - 12/19
JANUARY	61694940	55462219
FEBRUARY	49309520	48265800
MARCH	55590480	53973721
APRIL	54914140	57353719
MAY	61088810	68890222
JUNE	60653130	65651546
JULY	66078070	76455716
AUGUST	64780410	70112600
SEPTEMBER	70235670	75008158
OCTOBER	62831610	73905735
NOVEMBER	56454782	60834801
DECEMBER	57218316	57773211



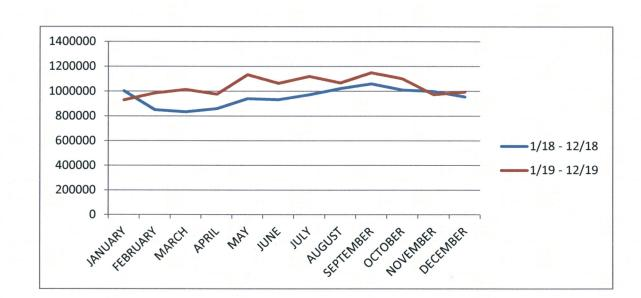
MONTHLY BILLABLE GALLONS FOR PUTNAM COUNTY

	GALLONS	GALLONS
	1/18 - 12/18	1/19 - 12/19
JANUARY	31074293	28818273
FEBRUARY	23811328	27584062
MARCH	25839838	31407865
APRIL	25755751	29285798
MAY	29101432	35124586
JUNE	27956573	31923228
JULY	30133017	34706334
AUGUST	31704699	33107378
SEPTEMBER	31778869	34482094
OCTOBER	31347172	34127326
NOVEMBER	29970026	29207270
DECEMBER	29621963	30826625



MONTHLY FLOW RATES FOR PUTNAM COUNTY

	FLOWRATES*	FLOWRATES*
	1/18 - 12/18	1/19 - 12/19
JANUARY	1002396	929621
FEBRUARY	850404	985145
MARCH	833543	1013156
APRIL	859191	976193
MAY	938755	1133051
JUNE	931885	1064107
JULY	972032	1119559
AUGUST	1022732	1067979
SEPTEMBER	1059295	1149403
OCTOBER	1011199	1100881
NOVEMBER	999000	973575
DECEMBER	955547	994407



^{*}These figures are the average daily flow each month for Putnam County These figures are based on the billable gallons for each month

8. Financial Reports

Sinclair Water Authority

126 Cay Dr. Milledgeville, GA 31061



Date	Invoice #
11/30/2019	281

Bill To	
Putnam Co. Board of Commissioners 117 Putnam Drive Suite A Eatonton, GA 31024	

Description	Qty	Rate	Amount
Putnam Billable Gallons Putnam Fixed (1/2 of Total Fixed Cost) Putnam Alum Sludge Disposal	29,207	0.422 67,665.00 1,350.00	12,325.35 67,665.00 1,350.00

Total

\$81,340.35

Sinclair Water Authority

126 Cay Dr. Milledgeville, GA 31061



Date	Invoice #
12/8/2019	280

Bill To

Baldwin County Board of Commissioners
121 N. Wilkinson St. Ate 314
Milledgeville, GA 31061

Description	Qty	Rate	Amount
Baldwin Billable Gallons Baldwin Fixed (1/2 of Total Fixed Cost) Baldwin Alum Sludge Disposal	60,834	0.422 67,665.00 1,350.00	67,665.00

Total

\$94,686.95

Billable Gallons

Nov-19

Chobys Meter #1 Chobys Meter #1	10/31/2019 11/30/2019 Total	161,597,830 222,963,850 61,366,020
Mays Road Meter Mays Road Meter	10/31/2019 11/30/2019 Total	19,175,000 19,699,000 524,000
Ga. Power Meter Ga. Power Meter	10/31/2019 11/30/2019 Total	184,618 191,634 7,016
DNR Boat House DNR Boat House	10/31/2019 11/30/2019 Total	54,571 54,774 203
Baldwin Billable Gallons		60,834,801

Putnam Billable Gallons

	28,676,051
Main Putnam Meter	524,000
Mays Road Meter	7,016
Ga. Power Meter	203
DNR Boat House	29,207,270
Putnam Billable Gallons	23,201,210

SinclairWater Authority 126 Cay Drive Milledgeville, Ga. 31061 706-485-8993

Agenda Item 8.

Sinclair Water Authority

Inv(25)

126 Cay Dr.	
Milledgeville, GA	31061

Date	Invoice #
12/31/2019	282

Bill To
Baldwin County Board of Commissioners
121 N. Wilkinson St. Ate 314 Milledgeville, GA 31061
Windagovino, Gri 51001

Description	Qty	Rate	Amount
Baldwin Billable Gallons Baldwin Fixed (1/2 of Total Fixed Cost) Baldwin Alum Sludge Disposal	57,773	0.422 67,665.00 1,350.00	24,380.21 67,665.00 1,350.00

Total

\$93,395.21

Sinclair Water Authority

126 Cay Dr. Milledgeville, GA 31061



Date	Invoice #
12/31/2019	283

Bill To
Putnam Co. Board of Commissioners 117 Putnam Drive Suite A Eatonton, GA 31024

Description	Qty	Rate	Amount
Putnam Billable Gallons Putnam Fixed (1/2 of Total Fixed Cost) Putnam Alum Sludge Disposal	30,826	0.422 67,665.00 1,350.00	13,008.57 67,665.00 1,350.00

Total

\$82,023.57

Billable Gallons

Dec-19

Baldwin Billable Gallons		57,773,211
	Total	0
DNR Boat House	12/31/2019	54,774
DNR Boat House	11/30/2019	54,774
	Total	18,299
Ga. Power Meter	12/31/2019	209,933
Ga. Power Meter	11/30/2019	191,634
	Total	320,000
	Total	526,000
Mays Road Meter	12/31/2019	20,225,000
Mays Road Meter	11/30/2019	19,699,000
	Total	58,317,510
Chobys Meter #1	12/31/2019	281,281,360
Chobys Meter #1	11/30/2019	222,963,850

Putnam Billable Gallons

Main Putnam Meter		30,282,326
Mays Road Meter		526,000
Ga. Power Meter		18,299
DNR Boat House		0
Putnam Billable Gallons		30,826,625

SinclairWater Authority 126 Cay Drive Milledgeville, Ga. 31061 706-485-8993

Agenda Item 8.